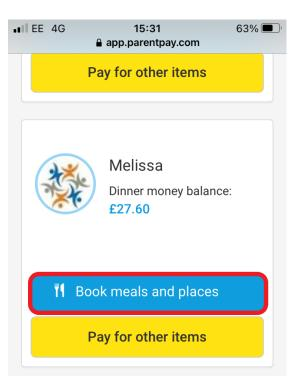
How to book meals and events

If your child's school makes use of the ParentPay booking service, you will be able to book your child's meals and/or event place in advance of the session. This helps the school minimise food waste and reduce administrative burden on the school staff.

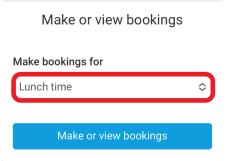
To check whether your child's school uses the booking feature, select the child you wish to view. The bookings option will be available on the child's information screen 'Book meals and places'.

Making bookings

- 1. Login to <u>www.parentpay.com</u>
- 2. Select **Book meals and places** for the person you wish to make the booking for.



3. Select the time of day that you wish to make a booking for.



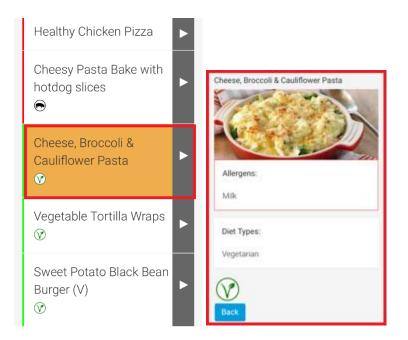
4. Select Make or view bookings.

Make or view bookings	
Make bookings for	
Lunch time	\$
Make or view bookings	

- 5. You will then be presented with the booking screen.
- 6. Select the date you wish to book.



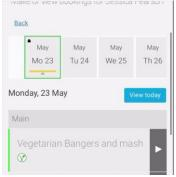
- 7. Scroll and tap the **main meal choice** or **place** for your child (this will then be highlighted in orange).
- 8. Tap the arrow to view Allergen or nutritional information (if available).



9. Some menu's may require you to select a dessert. Scroll to view dessert options and tap the desired choice.

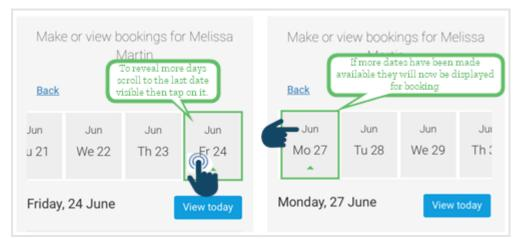


10. Scroll back to the top of the screen to choose another day.



11. Repeat steps 7 through to 9 until you are ready to confirm your bookings.

Note: You can scroll through the dates and choose meals for up to 10 weeks in advance (depending on your schools settings). You will need to select the last date that appears, to be able to see further dates.



12. If you pay for the bookings these will need to be paid within two hours of confirming.



13. Tap on the **Confirm bookings,** if payment is due you will be taken to the basket.

Basket		
Item	Edit	Remove
Melissa - A - School meals £2.30	/	面
Order summ	ary	
Items:	£	2.30
Total:	£	2.30
Pay by Parent Account credit:	-£(0.00
Amount to pay:	£	2.30

14. You may wish to add more bookings for another child, select the **Continue shopping** option.

Bank Transfer	
Other payment method	
Continue shopping	

- 15. Once you have completed your bookings return to the basket and choose the payment option that most suits you.
- 16. Confirmation of payment will appear on your mobile device and you meal or places bookings will have been sent to the school.

